

# **Economic type Melt Pressure Transducer Datasheet**









PT124G-111

PT124G-111T

PT124B-121

PT124G-121T

Model: PT124G-111



## Description

PT124G-111 Series melt pressure transmitter designed to measure the fluid during the process of the plastic extruder machine. This series can be used together with the N Series Intelligent Digital Pressure Instrument of ZHYQ or other brand instrumentation. Zero & full span can be adjustable, with amplify signal can be connected with PLC. With the advantage of high precision and reliable pressure measuring and good quality, internal 80% calibration and etc.

## Application

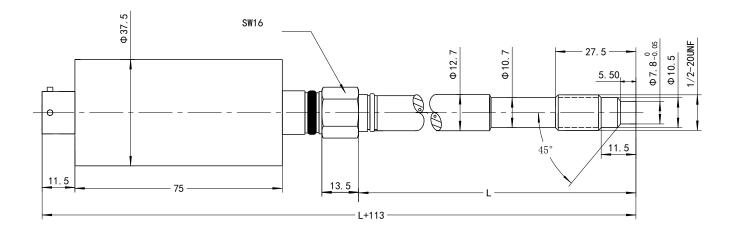
- ◆ Chemical fiber Equipment
- ◆ Plastic and Rubber manufacturing equipment
- Measure and Control all kinds of melt fluid

#### Feature

- High-standard quality
- Stainless steel Seal
- Simple Installation
- 80% inner calibration
- Excellent stability and repeatability



## Dimension



Remarks: L=152, 228,305

PT124G-111

## **Model: PT124G-111T**



## Description

The model PT124G-111T comes with thermocouple, it can measure the pressure and temperature at one point.. This series can be used together with the N Series Intelligent Digital Pressure Instrument of ZHYQ or other brand instrumentation. Zero & full span can be adjustable, with amplify signal can be connected with PLC. With the advantage of high precision and reliable pressure measuring and good quality, internal 80% calibration and etc.

## Application

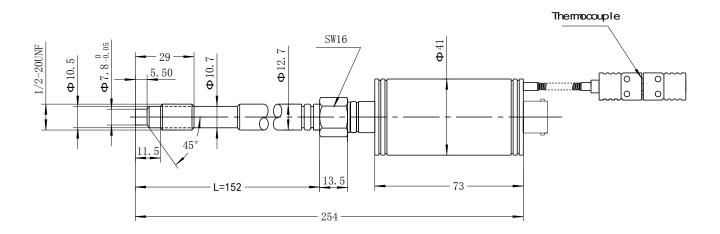
- Chemical fiber Equipment
- Plastic and Rubber manufacturing equipment
- Measure and Control all kinds of melt fluid

#### Feature

- High-standard quality
- Stainless steel Seal
- Simple Installation
- ♦ 80% inner calibration
- ◆ Excellent stability and repeatability



## Dimension



Remarks: L=152, 228, 305

## PT124G-111T

Model: PT124G-121 (Flexible stem)



## Description

PT124G-121 Series melt pressure transducers design for general pressure measurement during the process of the plastic extruder machine. It can be utilized together with the N Series Intelligent Digital Pressure Instrument. Zero & full span can be adjustable, amplify signal output can be connected with PLC, with advantages of high precision and reliable pressure measuring and good quality and internal 80% calibration.

## Application

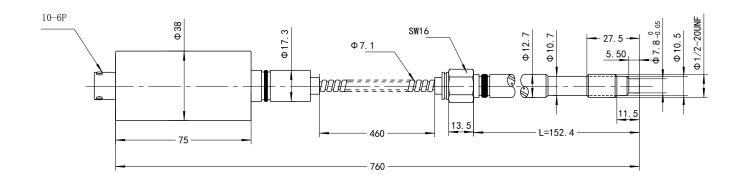
- ◆ Chemical fiber Equipment
- Plastic and Rubber manufacturing equipment
- Medicine & Food process equipment
- Measurement and Control all kinds of melt fluid

#### **Feature**

- Stainless steel welding
- ◆ Easy to install
- ♦ Zero and span adjustable
- Various amplified signals optional
- ♦ Internal 80% shunt calibration
- Good stability and anti-jamming capability
- Excellent stability and repeatability



## Dimension



PT124G-121

## Model: PT124G-121T (Flexible stem)



## Description

PT124G-121T Series Melt Pressure Transducer (Flexible stem) comes with thermocouple, it can measure the pressure and temperature in one point. It can be utilized together with the N Series Intelligent Digital Pressure Instrument. Zero & full span can be adjustable, amplify signal output can be connected with PLC, with advantages of high precision and reliable pressure measuring and good quality and internal 80% calibration.

## Application

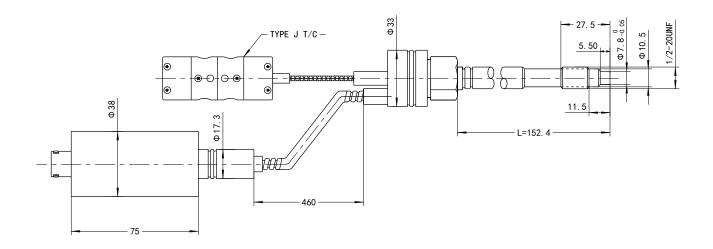
- ◆ Chemical fiber Equipment
- Plastic and Rubber manufacturing equipment
- ◆ Medicine & Food process equipment
- Measurement and Control all kinds of melt fluid

#### **Feature**

- Stainless steel welding
- ◆ Easy to install
- ◆ Zero and span adjustable
- Various amplified signals optional
- ♦ Internal 80% shunt calibration
- Good stability and anti-jamming capability
- Excellent stability and repeatability



## Dimension



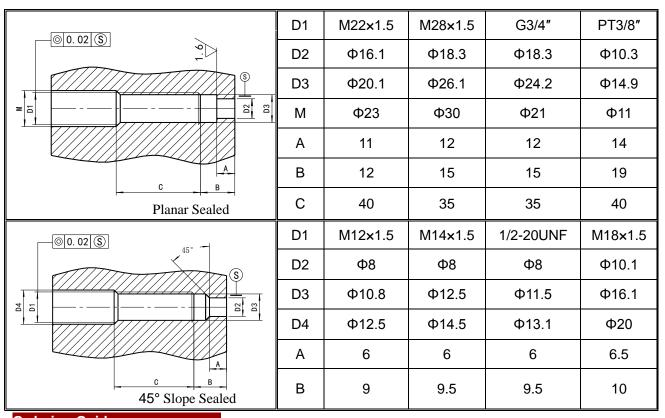
L=152, 228, 305

## PT124G-121T



Specification					
Range:	010MPa to 0150MPa (01500psi to 020000psi)				
Output:	2mV/V; 3.33mV/V				
Accuracy:	±1%FS				
Excitation:	10VDC				
Repeatability:	±0.2%				
Construction:	Wheatstone bridge				
Bridge resistance:	350 ohms±10%				
Overload pressure:	1.5xFSO				
Internal Calibration:	80%±1%				
Insulation Resistance:	1000Megohms @50Vdc				
Max Diaphragm Temp:	0~350℃				
Thermocouple type:	J,K,E,PT100 Optional				
Electric connector:	5PIN, 6PIN				
Process connector:	1/2"-20UNF, M14×1.5, M18×1.5 (Customer Design)				

## Mounting Hole



## Ordering Guide

Model	Range(bar)	Output	Screw	Electric	Other requirement	
			Thread	connection		
PT124G-121T						
Example: PT124G-121T-500Bar-2mV/V-M14*1.5-5PIN-K						

## Shanghai Zhaohui Pressure Apparatus Co., Ltd

5-6F No.8 Building No.115 ,Lane 1276 Nanle Road Songjiang District Shanghai 201600 China Tel:+86-21-51691919 67755189 Fax:+86-21-67755185 E-mail: info@zhyqsensor.com

www.zhyqsensor.com





# Melt pressure transducer/transmitter

# **Operating instruction**



#### Attention for installation

#### 1, Installation

Do not remove protective cap until ready to install. Prior to initial installation, verify correct machining of mounting hole. Install with aluminum gasket. The electronics housing should be secured, with the enclosed mounting bracket.

#### 2. Remove

Make sure that there is no remained metal or plastic; remove all of the transducers from the equipment before you clean the extruder. You can remove the transducer only when the polymer is molten. And clean the diaphragm of the transducer with soft cloth as soon as you remove it. At the same time, you can use ZHYQ's cleaning tool kit to clean the remained material in the mounting hole in order to install easily next time.

## 3, Start-up

Bring system to operating temperature, and with no pressure, follow recommended procedures with instrumentation for zero and span adjustment. Make sure that there is sufficient "soak time" to assure that any material at the tip of the transducer is molten before process is started.

#### 4, Electrical house

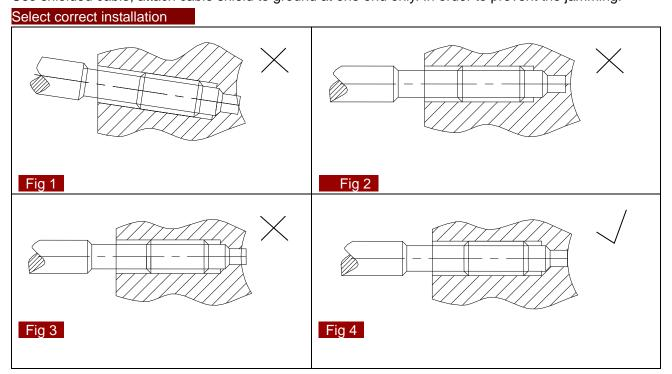
The tip of the transducer can endure high temperature, but the shell (electrical house) only endure temperature lower than 80°C, so it should place in the room temperature. It can benefit for the accuracy and natural life of the transducer if you keep the shell from the high temperature.

#### 5. Overload effect

During the course of pressure measuring and controlling, it is better to make sure the transducer within the rated pressure, too long time overload the pressure will affect the accuracy and natural life of transducer, although the transducer own determinate overload ability.

#### 6, Wiring

Use shielded cable, attach cable shield to ground at one end only. In order to prevent the jamming.





## Wiring diagram

Output	Function	Color	5PIN	
0/5V,1-5V;	Signal +	Blue	1	
0/10V	Excitation +	Red	2	
0/0.5V	Signal -	White	3	
2.0mV/V	Excitation -	Yellow	4	
	Calibration	Black	5	$\left(\begin{array}{c} \left( \begin{array}{c} O & O \\ 2 & 1 \\ O & O \\ 4 & O_{e} & 3 \end{array} \right) \end{array}\right)$
Output	Function	Color	5PIN	
4/20mA	Signal+	Blue	1	
	Excitation+	Red	2	
	Calibration	Yellow	4	
	Calibration	Black	5	
Output	Function	Color	6PIN	
0-5V;1-5V;	Signal +	Blue	Α	
0-10V;	Signal -	Green	В	
0/0.5V	Excitation +	Red	С	
3.33mV/V	Excitation -	Yellow	D	
	Calibration	Brown	Е	
	Calibration	Black	F	
Output	Function	Color	6PIN	
4-20mA	E+/ S+	Red	Α	
	E-/ S-	Blue	В	
	Calibration	Yellow	Е	
	Calibration	Black	F	
Output	Function	Color	8PIN	
0-5V;1-5V;	Excitation +	Red	Α	
0-10V;	Signal +	Blue	В	
0/0.5V	Excitation -	Yellow	С	
3.33mV/V	Signal -	Green	D	
		/White		
	Calibration	Brown	E	
	Calibration	Black	F	
	Blank		G, H	Fo Book
Output	Function	Color	8PIN	
4-20mA	E+/ S+	Red	Α	
I .	E+/ S+	Blue	В	
	21, 61			
	Calibration Calibration	Yellow	E F	

## Shanghai Zhaohui Pressure Apparatus Co., Ltd

5-6F No.8 Building No.115 ,Lane 1276 Nanle Road Songjiang District Shanghai 201600 China Tel:+86-21-51691919 67755189 Fax:+86-21-67755185

E-mail: info@zhyqsensor.com www.zhyqsensor.com





